BOSNIA AND HERZEGOVINA AGENCY FOR STATISTICS OF BOSNIA AND HERZEGOVINA



FIRST RELEASE





You are required to specify a data source when allowed in your product or application.

YEAR VIII SARAJEVO, 30/09/2022 NUMBER 2

TRANSPORT

Road cross-border traffic of freight motor vehicles and goods¹ Second quarter 2022

The total border traffic at the entrance to Bosnia and Herzegovina in the second quarter of 2022 amounted to slightly more than 58.5 thousand freight motor vehicles. The number of freight motor vehicles at the entrance during the second quarter of 2022 is higher by 3.0% compared to the same period last year. Domestic vehicles increased by 1.2%, while foreign vehicles increased by 6.2%.

In the structure of road border traffic at the entrance, domestic freight motor vehicles participate with 63.8% and foreign freight motor vehicles with 36.2%.

The largest number of vehicles in BiH entered through border crossings with Croatia 63.8%, followed by border crossings with Serbia 22.1% and Montenegro 14.1%.

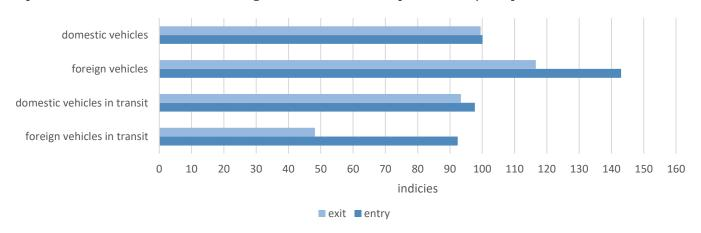
In the second quarter of 2022 year 548,718 tons of goods entered, which is 5.2% less than in the second quarter of the previous year.

The output of freight motor vehicles from Bosnia and Herzegovina is higher by 6.6% compared to the same period in 2021. The number of vehicles with domestic registration at the exit is higher by 3.6%, while in the same period the exit of vehicles with foreign registration is higher by 16.0%.

In road cross-border traffic there were in total amount 1.26 million tons of goods that exit the country in the second quarter of 2022 which is for 1.5% higher than in the second quarter of the previous year.

At the exit, the largest number of trucks was registered through border crossings with Croatia 69.7%, followed by Serbia 27.2% and Montenegro 3.1%.

Graph 1: Road cross-border traffic of freight motor vehicles, 2nd quarter 2022/ 2nd quarter 2021



¹ Indirect Taxation Authority of BiH

T.1. Road cross- border traffic of freight motor vehicles and goods

	Entry			Exit		
Vehicle's registration	2 nd quarter 2021	2 nd quarter 2022	Index II 2022 II 2021	2 nd quarter 2021	2 nd quarter 2022	Index II 2022 II 2021
Freight vehicles						
TOTAL	56810	58498	103,0	87349	93130	106,6
domestic	36854	37306	101,2	65768	68106	103,6
foreign	19956	21192	106,2	21581	25024	116,0
Freight vehicles Import/export	9524	10621	111,5	52093	53583	102,9
domestic	6989	6995	100,1	41756	41531	99,5
foreign	2535	3626	143,0	10337	12052	116,6
Freight vehicles Transit	6695	6281	93,8	356	294	82,6
domestic	1807	1765	97,7	271	253	93,4
foreign	4888	4516	92,4	85	41	48,2
Empty freight vehicles	40591	41596	102,5	34900	39253	112,5
domestic	28058	28546	101,7	23741	26322	110,9
foreign	12533	13050	104,1	11159	12931	115,9
Goods, '000t	579	549	94,8	1242	1261	101,5
domestic	433	397	91,7	1005	996	99,1
foreign	146	152	104,1	237	265	111,8
In freight vehicles Import/export	179	174	97,2	1238	1258	101,6
domestic	141	126	89,4	1002	994	99,2
foreign	38	48	126,3	236	264	111,9
In freight vehicles Transit, '000t	400	375	93,8	4	3	75,0
domestic	292	271	92,8	3	2	66,7
foreign	108	104	96,3	1	1	100,0

T.2. Road cross-border traffic of freight motor vehicles by directions, 2^{nd} quarter 2022

	Entry			Exit			
Vehicle's registration	Loaded freight motor vehicles	Empty freight vehicles	Goods in freight vehicles, t	Loaded freight motor vehicles	Empty freight vehicles	Goods in freight vehicles, t	
TOTAL	16902	41596	548718	53877	39253	1261365	
Across Bosnia and Herzegovina- Croatia border	11341	25964	382396	43044	21909	1027213	
Across Bosnia and Herzegovina- Serbia border	3867	9068	112755	9255	16049	202225	
Across Bosnia and Herzegovina- Montenegro border	1694	6564	53567	1578	1295	31927	

T.3. Road cross- border traffic of goods in freight motor vehicles, by directions and border crossings

	Goods in freight vehicles, t				
	En	ntry	Exit		
	2 nd quarter 2021	2 nd quarter 2022	2 nd quarter 2021	2 nd quarter 2022	
Total	579260	548718	1242554	1261365	
Across Bosnia and Herzegovina- Croatia border	417469	382396	1019643	1027213	
Bijača	9921	13197	30422	52475	
Brčko	504	584	9	9	
Bosanski Brod	93825	79440	118908	95703	
Gorica	73645	73996	15158	13218	
Gradina	17972	18711	28893	32957	
Gradiška	50030	51131	96374	113885	
Hukića Brdo	26730	19441	2221	2247	
Izačić	15485	14244	62057	54458	
Kamensko	102246	86043	104292	111903	
Orašje	15605	15480	249482	231197	
Šamac	11501	10009	301336	274993	
Strmica	4	5	10489	15346	
Doljani	-	-	-	-	
Donji Svilaj	-	109	-	28816	
Ivanjica	1	6	2	6	
Across Bosnia and Herzegovina- Serbia border	98863	112755	184251	202225	
Karakaj	13805	13324	79584	100754	
Pavlovića Most	11646	19135	18316	9956	
Rača	22097	33198	60365	60365	
Uvac	857	742	10164	7687	
Vardište	50458	46350	15822	23457	
Bratunac – Novi Most	-	6	-	6	
Across Bosnia and Herzegovina- Montenegro border	62928	53567	38660	31927	
Deluša	33946	38425	27199	24281	
Hum	10	52	16	59	
Klobuk	27687	13607	10281	6292	
Metaljka	1285	1483	1164	1295	

 $T.4.\ Road\ cross-border\ traffic\ of\ freight\ motor\ vehicles,\ by\ directions\ and\ border\ crossings\ at\ the\ entrance\ to\ BiH$

	2 nd quarter 2021		2 nd quarter 2022		
	Loaded freight vehicles	Empty freight vehicles	Loaded freight vehicles	Empty freight vehicles	
Total	16219	40591	16902	41596	
Across Bosnia and Herzegovina- Croatia border	11332	25364	11341	25964	
Bijača	316	1439	386	1472	
Brčko	253	0	287	0	
Bosanski Brod	2515	0	2154	0	
Gorica	1223	142	1278	45	
Gradina	503	1542	573	999	
Gradiška	1985	4	2238	597	
Hukića Brdo	440	905	441	875	
Izačić	440	1068	426	813	
Kamensko	2792	2818	2594	2956	
Orašje	515	8996	543	6851	
Šamac	337	7964	311	6105	
Strmica	7	316	14	551	
Doljani	-	-	-	-	
Donji Svilaj	-	-	61	4465	
Ivanjica	6	159	35	235	
Osoje	0	11	-	0	
Across Bosnia and Herzegovina- Serbia border	3432	8247	3867	9068	
Karakaj	557	3430	601	3867	
Pavlovića Most	412	3166	823	3802	
Rača	1411	705	1470	630	
Uvac	105	36	113	4	
Vardište	947	9	849	0	
Bratunac	0	756	-	0	
Bratunac- Novi Most	-	-	11	742	
Skelani	0	145	-	23	
Across Bosnia and Herzegovina- Montenegro border	1455	6980	1694	6564	
Deluša	1012	5232	1317	4689	
Hum	36	106	73	146	
Klobuk	352	1456	253	1504	
Metaljka	55	186	51	225	

T.5.Road cross - border traffic of freight motor vehicles, by directions and border crossings at the exit to BiH

1.5.Roau cross - boruer traine or regneric		ter 2021	2 nd quarter 2022		
	Loaded freight vehicles	Empty freight vehicles	Loaded freight vehicles	Empty freight vehicles	
Total	52449	34900	53877	39253	
Across Bosnia and Herzegovina- Croatia border	42355	16908	43044	21909	
Bijača	1339	7562	2272	8026	
Brčko	11	0	20	0	
Bosanski Brod	5131	0	4238	0	
Gorica	681	323	655	79	
Gradina	1280	1122	1451	1166	
Gradiška	4353	193	5203	1686	
Hukića Brdo	278	335	253	357	
Izačić	3087	2872	2582	2418	
Kamensko	4153	0	4627	0	
Orašje	9709	3320	9028	2897	
Šamac	11875	1100	10816	653	
Strmica	449	57	680	130	
Ivanjica	9	19	35	9	
Osoje	0	5	-	0	
Donji Svilaj	-	-	1184	4488	
Across Bosnia and Herzegovina- Serbia border	8298	16469	9255	16049	
Karakaj	3533	6498	4386	6446	
Pavlovića Most	833	3925	694	4433	
Rača	2735	5302	2730	4754	
Uvac	454	10	341	10	
Vardište	743	26	1093	0	
Bratunac	0	582	-	0	
Bratunac- Novi Most	-	-	11	388	
Skelani	0	126	-	18	
Across Bosnia and Herzegovina- Montenegro border	1796	1523	1578	1295	
Deluša	1231	874	1099	615	
Hum	41	23	83	26	
Klobuk	468	610	329	641	
Metaljka	56	16	67	13	

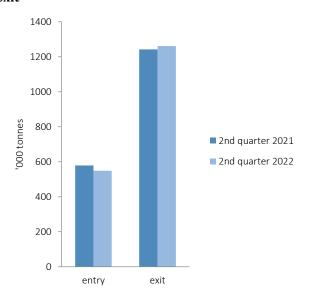
T.6. Road cross-border traffic of goods in freight motor vehicles (entry), by country of registration

Country of registration	2 nd quart	er 2021	2 nd quarter 2022		
	Number of loaded vehicles	Tonnes of goods	Number of loaded vehicles	Tonnes of goods	
Total	16219	579260	16902	548718	
Bosnia and Herzegovina	8796	433612	8760	397170	
Foreign countries	7423	145648	8142	151548	
Albania	27	736	21	217	
Andorra	14	12	30	8	
Austria	269	1826	243	1749	
Bahrain	2	27	4	52	
Belgium	13	19	19	86	
Belarus	30	571	14	269	
Bulgaria	145	2124	104	1533	
Montenegro	711	24388	1094	30868	
Czech Republic	44	329	47	716	
Denmark	11	43	24	42	
Finland	2	2	5	25	
France	49	172	78	235	
Greece	2	0		0	
Netherland	158	674	145	575	
Croatia	1453	34623	1405	26819	
Iran			30	659	
Italy	70	456	71	344	
Lithuania	2	20	6	88	
Luxembourg	4	13	5	5	
Hungary	102	831	101	634	
North Macedonia	213	4071	462	10687	
Moldova	2	22	5	82	
Norway	7	27	15	37	
Germany	546	6678	490	3498	
Poland	152	1110	169	1714	
Romania	31	299	45	437	
Russia Federation	32	670	24	460	
USA	8	12	8	22	
Slovakia	41	731	32	368	
Slovenia	816	18702	867	19077	
Serbia	1330	21108	1604	27686	
Spain	0	0	2	20	
Sweden	59	147	61	179	
Switzerland	322	936	305	1075	
Turkey	375	18071	328	16556	
Ukraine	52	1232	49	1104	
United Kingdom	1	6	5	5	
Other countries	328	4960	225	3617	

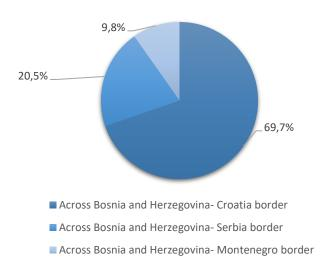
T.7. Road cross-border traffic of goods in freight motor vehicles (exit), by country of registration

Country of registration	2 nd quar	ter 2021	2 nd quarter 2022		
	Number of loaded vehicles	Tonnes of goods	Number of loaded vehicles	Tonnes of goods	
Total	52449	1242554	53877	1261365	
Bosnia and Herzegovina	42027	1005239	41784	996475	
Foreign countries	10422	237315	12093	264890	
Albania	31	759	40	991	
Andorra	19	43	34	79	
Austria	10	45	13	4	
Bahrain	7	32	4	52	
Belgium	1	0	0	0	
Belarus	0	0	0	0	
Bulgaria	82	1563	69	1440	
Montenegro	1068	25506	1021	23558	
Czech Republic	1	0	6	27	
Denmark	0	0	1	1	
France	2	25	3	34	
Greece	3	18	0	0	
Netherland	4	5	5	8	
Croatia	4623	109383	5013	114679	
ran	-	-	11	251	
taly	1	2	14	54	
Lithuania	14	345	20	493	
Luxembourg	0	0	1	0	
Hungary	5	70	22	6	
North Macedonia	76	1728	128	2947	
Moldova	0	0	23	484	
Norway	0	0	0	0	
Germany	82	166	76	83	
Poland	113	2483	118	2528	
Romania	2	25	10	56	
Russia Federation	14	274	1	21	
USA	0	0	0	0	
Slovakia	12	232	2	49	
Slovenia	707	15777	799	17170	
Serbia	3321	74039	4205	89889	
Spain	-	-	1	1	
Sweden	0	0	0	0	
Switzerland	3	3	5	6	
Гurkey	10	125	10	80	
Ukraine	10	191	71	1570	
United Kingdom	-	-	2	1	
Other countries	201	4476	365	8328	

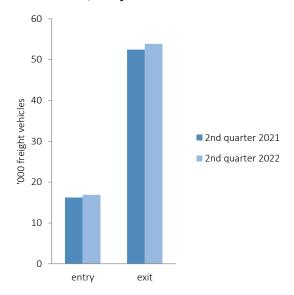
Graph 2: Road cross-border traffic of freight, entry and exit



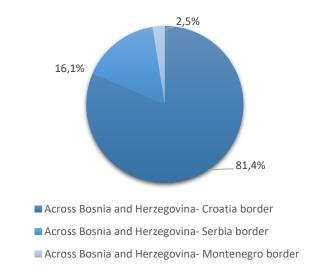
Graph 4: Cross- border traffic of freight at the entrance to BiH



Graph 3: Road cross-border traffic of loaded freight motor vehicles, entry and exit



Graph 5. Cross-border traffic of freight at the exit to BiH



NOTES OF METODOLOGY

Source and methods of data collection

The purpose of the research is to gather information on the work of transfer companies and gather information on the temporary import, temporary export, transit, the number of vehicles at the exit international road transport at the door, international road transport at the exit. Data on cross- border traffic of freight motor vehicles cover all border crossings where there are customs offices. Data for cross-border traffic of freight vehicles and goods Agency for Statistics of BiH has taken from the Indirect Taxation Authority BiH. Data includes all freight road vehicles and goods crossing the border and entering or exiting the Bosnia and Herzegovina. Freight motor vehicles are grouped according to a country of registration and monitored according to the directions of movement and border crossings.

DEFINITION

Border crossing is a place intended for crossing the state border. Border crossings are international, interstate or local ones. They may be road, railway, air, maritime crossings or crossings on inland waterways.

Border crossings for the international traffic are intended for a cross-border traffic of citizens of the Bosnia and Herzegovina and citizens of other countries.

Border crossings for the local traffic are intended for a cross-border traffic of citizens from a certain area of the Bosnia and Herzegovina and a certain are of the neighbouring country according to the international agreement

Goods in entry are goods that entered the customs territory of the Bosnia and Herzegovina, while goods in exit are goods that exited from the customs territory of the Bosnia and Herzegovina.

Freight vehicle is a motor vehicle used for the transport of goods, which is recorded by the Customs Authority in the entry to the customs territory of the Bosnia and Herzegovina or in the exit from the customs territory of Bosnia and Herzegovina

Transit means the transport of goods from the customs territory of one part to another office in the same territory, in accordance with the conditions provided for by national laws and regulations of that country

ABBREVIATIONS

t tonne '000 t '000 tonnes

Published by the Agency for Statistics of the Bosnia and Herzegovina, 71000 Sarajevo, Zelenih beretki 26

Phone: +387 (33) 911 911 | Telefax: +387 (33) 220 622 E-mail: bhas@bhas.gov.ba | Web site: www.bhas.gov.ba

Responsible persons:
Alen Bajramović, Head of Department for Services Statistics
Vesna Ćužić, Director

Prepared by: Emina Mehanović



