### **BOSNIA AND HERZEGOVINA** AGENCY FOR STATISTICS OF BOSNIA AND HERZEGOVINA



# FIRST RELEASE





You are required to specify a data source when allowed in your product or application.

YEAR XVI

SARAJEVO, 03/08/2022

NUMBER 05

## **BUSINESS STATISTICS**

## Tourism, cumulative

January - June 2022

In the period from January – June 2022 tourists realised 594 485 tourists arrivals which represent the increase by 77.8% and i 1 295 674 overnight stays which is increase by 68.5% as compared to the same period of 2021.

The number of domestic tourist nights increase by 18.7% and number of foreign tourist nights increase by 136.4% as compared to the same period of 2021. Domestic tourist's share of total number of overnight stays was 40.9% and foreign tourists share was 59.1%.

Concerning the structure of foreign tourist nights, most of them (67.4%) were realised by tourists from Serbia (19.7%), Croatia (18.0%), Slovenia (6.4%), Turkey (5.0%) Germany (5.0%), Montenegro (3.4%), United Arab Emirates (3.3%), Saudi Arabia (3.3%) and United States of America (3.3%). Tourists from other countries realised 32.6 % of tourist nights.

Regarding the average detention of foreign tourist stays, on the first place comes Kuweit with average stay of 3.3 nights, Ireland with 2.9 nights, France with 2.8 nights and Bahrein, United Arab Emirates, Luxembourg and China both by 2.7 nights.

According to the type of accommodation facility the highest number of nights was recorded in Hotels and similar accommodation with share of 93.9%.

## Tourists nights, January - June 2021 and 2022

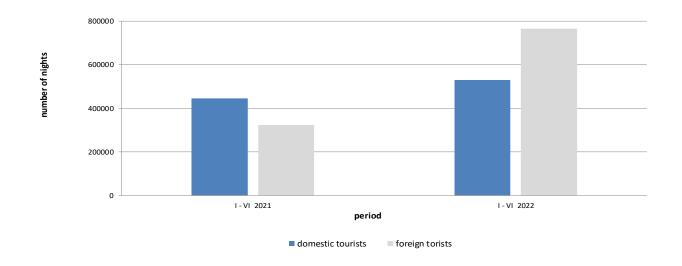
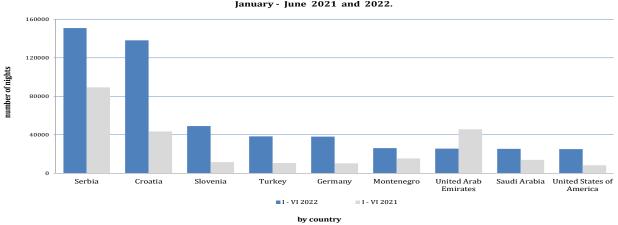


Table1: Tourist arrivals and nights

		ARRIVALS			NIGHTS	I - VI 2022		
	I - VI 2021 *	I - VI 2022	Indices I - VI 2022 I - VI 2021	I - VI 2021*	I - VI 2022	Indices I - VI 2022 I - VI 2021	Structure of nights %	Average number of nights by arrivals
TOTAL	334 345	594 485	177.8	770 045	1295 674	168.3	100.0	2,2
Domestic tourist	199 658	248 134	124.3	446 039	529 615	118.7	40.9	2,1
Foreign tourist	134 687	346 351	257.2	324 006	766 059	236.4	59.1	2,2

Foreign tourist nights by country of residence, January - June 2021 and 2022.



 $Table\ 2: For eign\ tourist\ arrivals\ and\ nights\ by\ country\ of\ residence$ 

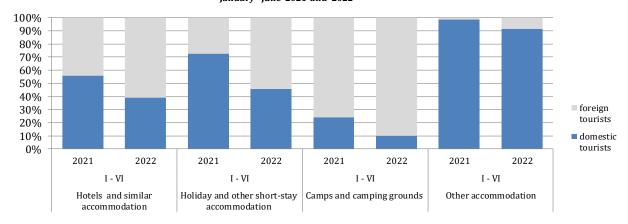
		ARRIVALS			NIGHTS	I - VI 2022		
	I - VI 2021*	I - VI 2022	Indices 1 - VI 2022 I - VI 2021	I - VI 2021 *	I - VI 2022	Indices <u>I - VI 2022</u> I - VI 2021	Structure of nights %	Average number of nights by arrivals
TOTAL	134 687	346 351	257.2	324 006	766 059	236.4	100.0	2,2
Albania	533	1 299	243.7	1 066	2 670	250.5	0.3	2,1
Austria	3 592	11 207	312.0	7 309	21 801	298.3	2,8	1,9
Belgium	442	1 951	441.4	1 005	4 285	426.4	0.6	2,2
Bulgaria	442	2 398	542.5	1 048	4 533	432.5	0.6	1,9
Montenegro	7 018	11 946	170.2	15 399	26 070	169.3	3,4	2,2
Czech Republic	690	2 499	362.2	1 727	5 196	300.9	0.7	2,1
Denmark	294	2 002	681.0	565	5 238	927.1	0.7	2,6
Estonia	104	125	120.2	355	226	63.7	0.0	1,8
Finland	98	631	643.9	853	1 370	160.6	0.2	2,2
France	1 253	5 574	444.9	2 851	15 745	552.3	2,1	2,8
Greece	265	1 063	401.1	735	2 227	303.0	0.3	2,1
Netherlands	1 027	5 819	566.6	2 357	14 682	622.9	1,9	2,5
Croatia	17 131	59 314	346.2	43 349	138 250	318.9	18,0	2,3
Ireland	144	1 000	694.4	339	2 946	869.0	0.4	2,9
Iceland	13	75	576.9	14	138	985.7	0.0	1,8

(continued on next page)

	ARRIVALS				NIGHTS	I - VI 2022		
	I - VI 2021 *	I - VI 2022	Indices I - VI 2022 I - VI 2021	I - VI 2021*	I - VI 2022	Indices <u>I - VI 2022</u> I - VI 2021	Structure of nights %	Average number of nights by arrivals
Italy	2 223	7 062	317.7	5 560	14 429	259.5	1,9	2.0
Cyprus	40	95	237.5	128	207	161.7	0.0	2,2
Latvia	72	189	262.5	366	470	128.4	0.1	2,5
Lithuania	76	673	885.5	199	1 328	667.3	0.2	2.0
Luxembourg	221	380	171.0	478	1 022	213.8	0.1	2,7
Hungary	936	4 301	459.5	2 672	10 396	389.1	1,4	2,4
Malta	2	58	1)	5	135	1)	0.0	2,3
Norway	152	1 268	834.2	591	2 593	438.7	0.3	2.0
Germany	4 209	17 648	419.3	10 283	38 158	371.1	5,0	2,2
Poland	974	6 325	649.4	2 191	14 225	649.2	1,9	2,2
Portugal	228	960	421.1	549	2 331	424.6	0.3	2,4
Romania	716	1 991	278.1	1 568	4 025	256.7	0.5	2.0
Russian Federation	895	1 833	204.8	1 698	3 993	235.2	0.5	2,2
Southern Macedonia	1 168	4 500	285.3	2 960	8 866	299.5	1,2	2.0
Slovakia	410	1 425	347.6	938	2 966	316.2	0.4	2,1
Slovenia	5 336	23 309	436.8	11 585	48 935	422.4	6,4	2,1
Serbia	39 215	69 866	178.2	89 241	150 778	169.0	19,7	2,2
Spain	571	2 557	447.8	1 639	6 196	378.0	0.8	2,4
Switzerland (including Liechtenstein)	1 712	4 390	256.4	4 223	9 053	214.4	1,2	2,1
Sweden	798	3 416	428.1	1 965	7 905	402.3	1.0	2,3
Turkey	4 672	21 106	451.8	10 495	38 232	364.3	5.0	1,8
United Kingdom	793	4 127	520.4	1 975	9 542	483.1	1,2	2,3
Ukraine	496	639	128.8	871	1 366	156.8	0.4	2,1
Other European countries	261	1 480	567.0	1 058	3 444	325.5	0.4	2,3
Egypt	213	261	122.5	721	661	91.7	0.1	2,5
South Africa	39	140	359.0	75	274	365.3	0.0	2.0
Other African countries	443	576	130.0	793	1 412	178.1	0.2	2,5
Canada	202	1 075	532.2	633	2 413	381.2	0.3	2,2
United States of America	4 015	11 433	284.8	8 332	25 030	300.4	3,3	2,2
Other Northern American countries	126	332	263.5	447	565	126.4	0.1	1,7
Brazil	130	709	545.4	407	1 616	397.1	0.2	2,3
Other Southern and Central American countries	476	1 455	305.7	1 011	2 916	288.4	0.4	2.0
Bahrain	1 016	2 813	276.9	2 295	7 602	331.2	1.0	2,7
India	148	600	405.4	413	1 343	325.2	0.2	2,2
Iran	36	91	252.8	261	189	72.4	0.0	2,1
Israel	391	1 587	405.9	812	3 521	433.6	0.5	2,2
Japan	79	252	319.0	252	660	261.9	0.1	2,6
Republic of Korea	26	274	1)	148	478	323.0	0.1	1,7
Qatar	918	1 311	142.8	2 731	3 308	121.1	0.4	2,5
China	488	1 880	385.2	1 830	5 039	275.4	0.7	2,7
Kuwait	1 390	2 988	215.0	5 117	9 947	194.4	1,3	3,3
Malaysia	19	2 920	1)	66	3 740	1)	0.5	1,3
Oman	1 098	3 822	348.1	2 584	8 795	340.4	1,1	2,3
Saudi Arabia	5 753	11 404	198.2	13 843	25 194	182.0	3,3	2,2
United Arab Emirates	17 335	9 490	54.7	45 668	25 567	56.0	3,3	2,7
Other Asian countries	943	3 278	347.6	2 907	7 171	246.7	0.9	2,2
Australia	162	986	608.6	382	2 269	594.0	0.3	2,3
New Zealand	13	123	946.2	30	266	886.7	0.0	2,2
Other countries of Oceania	6	50	833.3	38	111	292.1	0.0	2,2

<sup>\*)</sup> final data 1) Index higher than 999

## Structure of tourists nights according to the classification of activity ${\scriptstyle 1)}$ , January - June 2021 and 2022



period

Table 3: Tourist arrivals and nights according to the classification of activities 1)

	ARRIVALS				I - VI 2022		
	I - VI 2021 *	I - VI 2022	Indices <u>I - VI 2022</u> I - VI 2021	I - VI 2021 *	I - VI 2022	Indices <u>I - VI 2022</u> I - VI 2021	Structure of nights %
TOTAL	334 345	594 485	177.8	770 045	1295 674	168.3	100.0
Hotels and similar accommodation	320 292	571 367	178.4	711 887	1216 334	170.9	93.9
Holiday and other short-stay accommodation	8 360	14 367	171.9	19 421	33 240	171.2	2,6
Camps and camping grounds	3 081	5 113	166.0	4 596	8 134	177.0	0.6
Other accommodation	2 612	3 638	139.3	34 141	37 966	111.2	2,9
Domestic tourists	199 658	248 134	124,0	446 039	529 615	118.7	40.9
Hotels and similar accommodation	189 308	236 767	125.1	397 223	478 848	120.5	37.0
Holiday and other short-stay accommodation	6 903	7 886	114.2	14 086	15 139	107.5	1,2
Camps and camping grounds	915	344	37.6	1 116	832	74.6	0.1
Other accommodation	2 532	3 137	123.9	33 614	34 796	103.5	2,7
Foreign tourist	134 687	346 351	257.2	324 006	766 059	236.4	59.1
Hotels and similar accommodation	130 984	334 600	255.5	314 664	737 486	234.4	56,9
Holiday and other short-stay accommodation	1 457	6 481	444.8	5 335	18 101	339.3	1,4
Camps and camping grounds	2 166	4 769	220.2	3 480	7 302	209.8	0.6
Other accommodation	80	501	626.3	527	3 170	601.5	0.2

<sup>1)</sup> The Classification of Economic Activities of BiH 2010 \*) final data

### NOTES ON METHODOLOGY

## The purpose of the statistical survey

The purpose of the statistical survey is to monitor the tourist activity realised in commercial accommodation establishments and to provide internationally comparable BiH's statistics of tourism in accordance with current EU ons for the tourism statistics.

#### **Observation units**

Observation units are all business entities /legal units which are, by the main activity, registered in accommodation activity (division 55 - KD BiH 2010), persons as well as households that rent accommodation establishments to tourists. For the purpose of the survey, Classification of Activities in Bosnia and Herzegovina - KD BiH 2010 was used, and it is fully compliant with the European Classification of Economic Activities - NACE Rev. 2.

## Coverage

Reporting units are all business entities (enterprises, entrepreneurs, institutions, associations etc.) and parts thereof engaged in providing accommodation servi in tourism registered according to the CA BiH 2010 under section: 55.1 (hotels and similar accommodation), 55.2 (holiday and other short - stay accommodation), 55.3 (camps and camping grounds), 55.9 (other accommodation), health institutions for their facilities in which persons stay for medical rehabilitation (costs are on persons themselves), business entities and parts thereof engaged in tourist stay in rural households, houses, camps, apartments and rooms directly rented by private persons/households. Survey covers the entire territory of Bosnia and Herzegovina.

### Source and methods of data collection

Data on turnover of tourists (number of tourist arrivals and tourist nights) are collected from regular monthly report (TU-11 form). Reports are usually made on the basis of reception records in guest books, entities and their parts engaged in organising and arranging of tourists.

### **Definitions**

**Tourism** means the activity of visitors taking a trip to a main destination outside their usual environment for less than a year, for leisure, business or other personal purpose other than to be employed by a resident entity in the place visited.

**Tourist** is every person who, outside his place of permanent residence, spends one night in a hotel or some other accommodation facility for reasons of rest, recreation, health, study, sport, religion, family, business, public tasks or meeting.

**Residence** is a place where a person came with the intention of permanent stay. Tourist is registered in every place or establishment where he stays and, therefore, in case he/she changes the place or establishment, he/she must register again, which results in data ambiguity. Consequently, the statistics register the number of tourist arrivals and not the number of tourists.

**Domestic tourist** is a person with permanent residence in the BiH who spends at least one night in a hotel or same other accommodation establishment outside their place or residence.

**Foreign tourist** is every person with permanent residence outside in BiH who temporarily resides in BiH and who spends at least one night in a hotel or same other accommodation establishment.

## **Symbols**

- no occurrence

0,0 value not zero but less than 0,05 unit of measure use

Published by the Agency for Statistics of the Bosnia and Herzegovina, 71000 Sarajevo, Zelenih beretki 26

Phone: +387 (33) 911 911 | Telefax: +387 (33) 220 622 E-mail: bhas@bhas.gov.ba | Web site: www.bhas.gov.ba

Responsible persons:

Velimir Jukić, Assistant Director of Bussines Statistics Vesna Ćužić, Acting Director

Prepared by: Alen Bajramović and Jasmina Omić



