BOSNIA AND HERZEGOVINA AGENCY FOR STATISTICS OF BOSNIA AND HERZEGOVINA



FIRST RELEASE





You are required to specify a data source when allowed in your product or application.

YEAR XVI SARAJEVO, 05/12/2022 NUMBER 09

BUSINESS STATISTICS

Tourism, cumulative

January - October 2022

In the period from January – October 2022 tourists realised 1 264 833 tourists' arrivals which represent the increase by 54.7% and 2 789 080 overnight stays which is increase by 43.9% as compared to the same period of 2021.

The number of domestic tourist nights increase by 14.0%, and number of foreign tourist nights increase by 70.6% as compared to the same period of 2021. Domestic tourist's share of total number of overnight stays was 37.3% and foreign tourists share was 62.7%.

Concerning the structure of foreign tourist nights, most of them (53.0%) were realised by tourists from Serbia (14.5%), Croatia (12.8%), Slovenia (5.8%), Germany (5.4%), United Arab Emirates (5.1%), Turkey (4.9%) and Saudi Arabia (4,5%). Tourists from other countries realised 47.0% of tourist nights.

Regarding the average detention of foreign tourist stays, on the first place comes Kuwait with average stay of 3.8 nights, Ireland with 3.4 nights, France with 3.1 nights and United Arab Emirates with 3.0 nights.

According to the type of accommodation facility the highest number of nights was recorded in hotels and similar accommodation with share of 93.6%.

Tourists nights, January - October 2021 and 2022

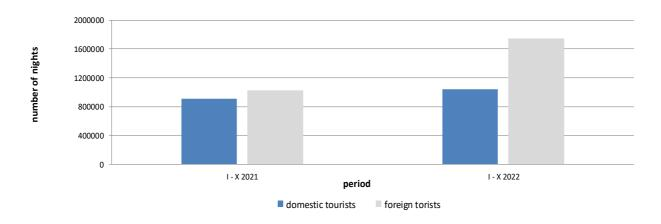


Table1: Tourist arrivals and nights

		ARRIVALS		NIGHTS			I - X 2022	
	I - X 2021 *	I - X 2022	Indices <u>I - X 2022</u> I - X 2021	I - X 2021 *	I - X 2022	Indices <u>I - X 2022</u> I - X 2021	Structure of nights %	Average number of nights by arrivals
TOTAL	817 720	1 264 833	154.7	1938 336	2789 080	143.9	100.0	2,2
Domestic tourist	393 200	469 452	119.4	913 679	1 041 228	114.0	37.3	2,2
Foreign tourist	424 520	795 381	187.4	1024 657	1 747 852	170.6	62.7	2,2

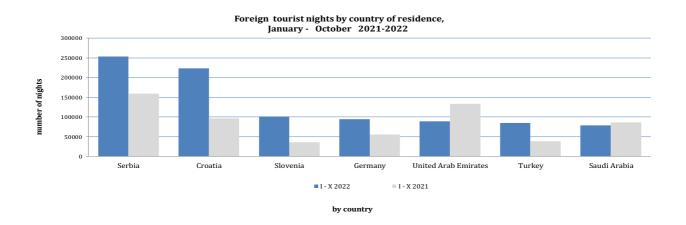


Table 2: Foreign tourist arrivals and nights by country of residence

		ARRIVALS			NIGHTS	I - X 2022		
	I - X 2021 *	I - X 2022	Indices <u>I - X 2022</u> I - X 2021	I - X 2021 *	I - X 2022	Indices <u>I - X 2022</u> I - X 2021	Structure of nights %	Average number of nights by arrivals
TOTAL	424 520	795 381	187.4	1 024 657	1 747 852	170.6	100.0	2,2
Albania	1 428	2 699	189.0	2 997	5 336	178.0	0.3	2.0
Austria	13 840	25 722	185.9	28 594	51 773	181.1	3.0	2.0
Belgium	2 980	5 489	184.2	6 929	11 899	171.7	0.7	2,2
Bulgaria	1 375	4 749	345.4	3 120	8 918	285.8	0.5	1,9
Montenegro	12 175	20 769	170.6	26 646	44 137	165.6	2,5	2,1
Czech Republic	3 060	6 363	207.9	6 528	12 297	188.4	0.7	1,9
Denmark	2 284	5 427	237.6	5 561	14 221	255.7	0.8	2,6
Estonia	336	442	131.5	725	742	102.3	0.0	1,7
Finland	468	1 347	287.8	2 212	2 962	133.9	0.2	2,2
France	7 714	15 157	196.5	21 864	46 680	213.5	2,7	3,1
Greece	1 228	4 348	354.1	2 962	9 328	314.9	0.5	2,1
Netherlands	7 551	16 405	217.3	18 077	39 869	220.6	2,3	2,4
Croatia	42 530	103 415	243.2	96 852	223 851	231.1	12,8	2,2
Ireland	781	2 891	370.2	1 939	9 862	508.6	0.6	3,4
Iceland	49	187	381.6	106	435	410.4	0.0	2,3

(continued on next page)

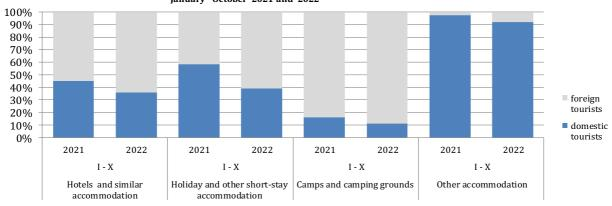
(continued)

	ARRIVALS			NIGHTS			I - X 2022	
	I - X 2021 *	I - X 2022	Indices <u>I - X 2022</u> I - X 2021	I - X 2021 *	I - X 2022	Indices <u>I - X 2022</u> I - X 2021	Structure of nights %	Average number of nights by arrivals
Italy	7 839	19 553	294.4	17 622	41 087	233.2	2,4	2,1
Cyprus	123	492	400.0	337	891	264.2	0.1	1,8
Latvia	202	518	256.4	585	981	167.7	0.1	1,9
Lithuania	326	1 463	448.8	702	2 869	408.7	0.2	2.0
Luxembourg	733	1 112	151.7	1 542	2 478	160.7	0.1	2,2
Hungary	4 727	12 535	265.2	10 856	27 253	251.0	1,6	2,2
Malta	36	361	1)	129	707	548.1	0.0	2.0
Norway	1 026	3 817	372.0	2 550	7 828	307.0	0.4	2,1
•	22 746	42 987	189.0	55 589	94 695	170.3	5,4	2,1
Germany								
Poland	7 542	21 585	286.2	16 333	49 728	304.5	2,8	2,3
Portugal	951	2 296	241.4	1 750	5 604	320.2	0.3	2,4
Romania	2 405	4 857	202.0	4 891	10 300	210.6	0.6	2,1
Russian Federation	2 616	4 837	184.9	5 515	9 720	176.2	0.6	2.0
Southern Macedonia	3 023	8 148	269.5	6 997	16 083	229.9	0.9	2.0
Slovakia	1 461	3 547	242.8	3 077	7 900	256.7	0.5	2,2
Slovenia	18 392	51 892	282.1	35 963	101 546	282.4	5,8	2.0
Serbia	75 578	122 915	162.6	159 719	253 720	158.9	14,5	2,1
Spain	3 213	7 826	243.6	7 423	18 757	252.7	1,1	2,4
Switzerland (including Liechtenstein)	7 043	11 741	166.7	15 827	24 454	154.5	1,4	2,1
Sweden	5 869	10 789	183.8	15 094	24 926	165.1	1,4	2,3
Turkey	18 325	54 535	297.6	38 228	85 009	222.4	4,9	1,6
United Kingdom	3 896	10 181	261.3	9 628	24 400	253.4	1,4	2,4
Ukraine	1 467	1 758	119.8	3 317	4 225	127.4	0.2	2,4
Other European countries	903	3 265	361.6	3 036	7 970	262.5	0.5	2,4
Egypt	498	625	125.5	1 407	1 733	123.2	0.1	2,8
South Africa	121	373	308.3	212	687	324.1	0.0	1,8
Other African countries	1 102	1 471	133.5	2 758	3 733	135.4	0.2	2,5
Canada	1 237	4 072	329.2	3 414	8 847	259.1	0.5	2,2
United States of America	12 163	27 037	222.3	25 856	60 775	235.1	3,5	2,2
Other Northern American countries	322	1 465	455.0	820	3 071	374.5	0.2	2,1
Brazil	402	1 891	470.4	866	4 575	528.3	0.3	2,4
Other Southern and Central American countries	1 102	3 606	327.2	2 457	6 740	274.3	0.4	1,9
Bahrain	8 770	7 436	84.8	22 450	20 314	90.5	1,2	2,7
India	679	1 507	221.9	2 156	3 174	147.2	0.2	2,1
Iran	138	261	189.1	610	530	86.9	0.0	2.0
Israel	6 348	7 397	116.5	15 716	18 231	116.0	1.0	2,5
	265	555	209.4	729	1 475	202.3	0.1	2,3 2,7
Japan Republic of Vorce								
Republic of Korea	98	2 447	1)	265	3 603	1)	0.2	1,5
Qatar	3 142	3 500	111.4	10 204	10 016	98.2	0.6	2,9
China	1 345	3 962	294.6	4 691	8 884	189.4	0.5	2,2
Kuwait	10 674	11 970	112.1	42 184	45 386	107.6	2,6	3,8
Malaysia	104	8 023	1)	199	9 694	1)	0.6	1,2
Oman	6 146	11 817	192.3	15 572	27 982	179.7	1,6	2,4
Saudi Arabia	33 399	32 736	98.0	86 049	78 716	91.5	4,5	2,4
United Arab Emirates	44 194	29 408	66.5	133 292	89 416	67.1	5,1	3.0
Other Asian countries	3 354	11 250	335.4	9 534	25 741	270.0	1,5	2,3
Australia	550	3 480	632.7	1 138	7 702	676.8	0.4	2,2
New Zealand	62	370	596.8	126	844	669.8	0.0	2,3
Other countries of Oceania	64	302	471.9	130	542	416.9	0.0	1,8

^{*)} final data

¹⁾ Index higher than 999

Structure of tourists nights according to the classification of activity $_{1)}$, January - October 2021 and 2022



period

Table 3: Tourist arrivals and nights according to the classification of activities 1)

	ARRIVALS				I - X 2022		
	I - X 2021 *	I - X 2022	Indices <u>I - X 2022</u> I - X 2021	I - X 2021 *	I - X 2022	Indices 1 - X 2022 I - X 2021	Structure of nights %
TOTAL	817 720	1 264 833	154.7	1 938 336	2 789 080	143.9	100.0
Hotels and similar accommodation	779 986	1 211 320	155.3	1 798 412	2 610 666	145.2	93.6
Holiday and other short-stay accommodation	21 941	33 382	152.1	55 916	85 217	152.4	3,1
Camps and camping grounds	10 060	12 988	129.1	16 676	23 342	140.0	0.8
Other accommodation	5 733	7 143	124.6	67 332	69 855	103.7	2,5
Domestic tourists	393 200	469 452	119.4	913 679	1 041 228	114.0	37.3
Hotels and similar accommodation	370 752	445 706	120.2	812 593	940 954	115.8	33.7
Holiday and other short-stay accommodation	14 855	16 246	109.4	32 641	33 471	102.5	1,2
Camps and camping grounds	2 083	1 384	66.4	2 666	2 590	97.1	0.1
Other accommodation	5 510	6 116	111.0	65 779	64 213	97.6	2,3
Foreign tourist	424 520	795 381	187.4	1 024 657	1 747 852	170.6	62.7
Hotels and similar accommodation	409 234	765 614	187.1	985 819	1 6697 12	169.4	59.9
Holiday and other short-stay accommodation	7 086	17 136	241.8	23 275	51 746	222.3	1,9
Camps and camping grounds	7 977	11 604	145.5	14 010	20 752	148.1	0.7
Other accommodation	223	1 027	460.5	1 553	5 642	363.3	0.2

¹⁾ The Classification of Economic Activities of BiH 2010

^{*)} final data

NOTES ON METHODOLOGY

The purpose of the statistical survey

The purpose of the statistical survey is to monitor the tourist activity realised in commercial accommodation establishments and to provide internationally comparable BiH's statistics of tourism in accordance with current EU ons for the tourism statistics.

Observation units

Observation units are all business entities /legal units which are, by the main activity, registered in accommodation activity (division 55 - KD BiH 2010), persons as well as households that rent accommodation establishments to tourists. For the purpose of the survey, Classification of Activities in Bosnia and Herzegovina - KD BiH 2010 was used, and it is fully compliant with the European Classification of Economic Activities - NACE Rev. 2.

Coverage

Reporting units are all business entities (enterprises, entrepreneurs, institutions, associations etc.) and parts thereof engaged in providing accommodation servi in tourism registered according to the CA BiH 2010 under section: 55.1 (hotels and similar accommodation), 55.2 (holiday and other short - stay accommodation), 55.3 (camps and camping grounds), 55.9 (other accommodation), health institutions for their facilities in which persons stay for medical rehabilitation (costs are on persons themselves), business entities and parts thereof engaged in tourist stay in rural households, houses, camps, apartments and rooms directly rented by private persons/households. Survey covers the entire territory of Bosnia and Herzegovina.

Source and methods of data collection

Data on turnover of tourists (number of tourist arrivals and tourist nights) are collected from regular monthly report (TU-11 form). Reports are usually made on the basis of reception records in guest books, entities and their parts engaged in organising and arranging of tourists.

Definitions

Tourism means the activity of visitors taking a trip to a main destination outside their usual environment for less than a year, for leisure, business or other personal purpose other than to be employed by a resident entity in the place visited.

Tourist is every person who, outside his place of permanent residence, spends one night in a hotel or some other accommodation facility for reasons of rest, recreation, health, study, sport, religion, family, business, public tasks or meeting.

Residence is a place where a person came with the intention of permanent stay. Tourist is registered in every place or establishment where he stays and, therefore, in case he/she changes the place or establishment, he/she must register again, which results in data ambiguity. Consequently, the statistics register the number of tourist arrivals and not the number of tourists.

Domestic tourist is a person with permanent residence in the BiH who spends at least one night in a hotel or the same other accommodation establishment outside their place or residence.

Foreign tourist is every person with permanent residence outside in BiH who temporarily resides in BiH and who spends at least one night in a hotel or the same other accommodation establishment.

Symbols

- no occurrence

0,0 value not zero but less than 0,05 unit of measure use

Published by the Agency for Statistics of the Bosnia and Herzegovina, 71000 Sarajevo, Zelenih beretki 26

Phone: +387 (33) 911 911 | Telefax: +387 (33) 220 622 E-mail: bhas@bhas.gov.ba | Web site: www.bhas.gov.ba

Responsible persons:

Velimir Jukić, Assistant Director of Bussines Statistics Vesna Ćužić, Acting Director

Prepared by: Alen Bajramović and Jasmina Omić



