BOSNIA AND HERZEGOVINA AGENCY FOR STATISTICS OF BOSNIA AND HERZEGOVINA



FIRST RELEASE



CC () You are required to specify a data source when allowed in your product or application.

YEAR XVI

SARAJEVO, 06/01/2023

NUMBER 10

BUSINESS STATISTICS

Tourism, cumulative

January – November 2022

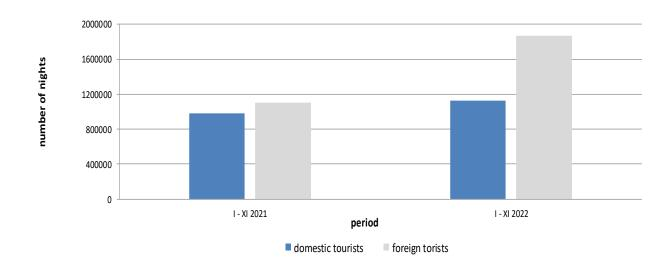
In the period from January – November 2022 tourists realised 1 361 324 tourists arrivals which represent the increase by 53.5% and 2 990 960 overnight stays which is increase by 43.2% as compared to the same period of 2021.

The number of domestic tourist nights increase by 14.2%, and number of foreign tourist nights increase by 69.0% as compared to the same period of 2021. Domestic tourist's share of total number of overnight stays was 37.6% and foreign tourists share was 62.4%.

Concerning the structure of foreign tourist nights, most of them (53.5%) were realised by tourists from Serbia (14.5%), Croatia (13.5%), Slovenia (6.0%), Germany (5.3%), Turkey (5.0%), United Arab Emirates (4.9%) and Saudi Arabia (4.3%). Tourists from other countries realised 46.5% of tourist nights.

Regarding the average detention of foreign tourist stays, on the first place comes Kuwait with average stay of 3.8 nights, Ireland and Iran each by 3.3 nights, France, United Arab Emirates and Egypt each by 3.0 nights.

According to the type of accommodation facility the highest number of nights was recorded in Hotels and similar accommodation with share of 93.7%.



Tourists nights, January - November 2021 and 2022

Table1 : Tourist arrivals and nights

	ARRIVALS				NIGHTS	I - XI 2022		
	I - XI 2021 *	I - XI 2022	Indices <u>I - XI 2022</u> I - XI 2021	I - XI 2021 *	I - XI 2022	Indices <u>I - XI 2022</u> I - XI 2021	Structure of nights %	Average number of nights by arrivals
TOTAL	886 757	1 361 324	153.5	2 089 036	2 990 960	143.2	100.0	2,2
Domestic tourist	427 573	510 576	119.4	983 832	1 123 710	114.2	37.6	2,2
Foreign tourist	459 184	850 748	185.3	1 105 204	1 867 250	169.0	62.4	2,2
*) final dana								

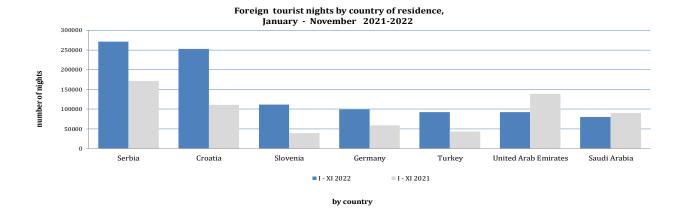


Table 2 : Foreign tourist arrivals and nights by country of residence

.

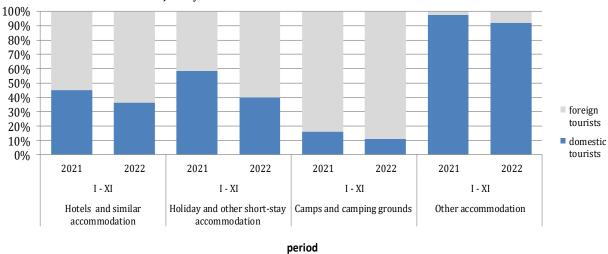
	ARRIVALS				NIGHTS	I - XI 2022		
	I - XI 2021 *	I - XI 2022	Indices <u>I - XI 2022</u> I - XI 2021	I - XI 2021 *	I - XI 2022	Indices <u>I - XI 2022</u> I - XI 2021	Structure of nights %	Average number of nights by arrivals
TOTAL	459 184	850 748	185.3	1 105 204	1 867 250	169.0	100.0	2,2
Albania	1 760	3 303	187.7	3 780	6 488	171.6	0.3	2.0
Austria	14 873	27 054	181.9	30 602	54 265	177.3	2,9	2.0
Belgium	3 271	5 666	173.2	7 634	12 241	160.3	0.7	2,2
Bulgaria	1 500	5 160	344.0	3 495	9 661	276.4	0.5	1,9
Montenegro	13 395	22 722	169.6	29 468	48 173	163.5	2,6	2,1
Czech Republic	3 283	6 584	200.5	6 984	12 763	182.7	0.7	1,9
Denmark	2 492	5 536	222.2	6 034	14 519	240.6	0.8	2,6
Estonia	354	451	127.4	757	768	101.5	0.0	1,7
Finland	603	1 389	230.3	2 629	3 190	121.3	0.2	2,3
France	8 191	15 628	190.8	22 988	47 549	206.8	2,5	3.0
Greece	1 380	4 595	333.0	3 422	9 841	287.6	0.5	2,1
Netherlands	8 058	16 855	209.2	19 316	41 023	212.4	2,2	2,4
Croatia	48 261	115 630	239.6	111 113	252 873	227.6	13,5	2,2
Ireland	870	3 051	350.7	2 222	10 167	457.6	0.5	3,3
Iceland	60	198	330.3	126	460	365.1	0.0	2,3

(continued on next page)

(continued)

	ARRIVALS				NIGHTS	I - XI 2022		
	I - XI 2021 *	I - XI 2022	Indices <u>I - XI 2022</u> I - XI 2021	I - XI 2021 *	I - XI 2022	Indices <u>I - XI 2022</u> I - XI 2021	Structure of nights %	Average number of nights by arrivals
Italy	8 619	20 951	243.1	19 636	44 412	226.2	2,4	2,1
Cyprus	158	506	230.3	468	918	196.2	0.0	1,8
Latvia	205	536	261.5	590	1 024	173.6	0.1	1,9
Lithuania	352	1 536	436.4	810	2 975	367.3	0.2	1,9
Luxembourg	771	1 1 3 4	147.1	1 653	2 519	152.4	0.1	2,2
Hungary	4 921	12 977	263.7	11 555	28 3 15	245.0	1,5	2,2
Malta	41	368	897.6	134	738	550.7	0.0	2.0
Norway	1 111	3 942	354.8	2 750	8 097	294.4	0.4	2,1
Germany	24 076	44 855	186.3	58 981	99 428	168.6	5,3	2,2
Poland	7 715	21 977	284.9	16 751	50 867	303.7	2,7	2,3
Portugal	1 029	2 351	228.5	1 951	5 729	293.6	0.3	2,4
Romania	2 541	5 009	197.1	5 291	10 650	201.3	0.6	2,1
Russian Federation	2 915	5 696	195.4	6 209	11 314	182.2	0.6	2.0
Southern Macedonia	3 398	8 901	261.9	7 785	17 909	230.0	1,0	2.0
Slovakia	1 582	3 754	237.3	3 422	8 422	246.1	0.5	2,2
Slovenia	20 106	56 855	282.8	38 973	111 431	285.9	6.0	2,2
								2.0
Serbia	82 079	132 528	161.5	171 991	271 223	157.7	14,5	
Spain	3 990	8 489	212.8	10 329	20 609	199.5	1,1	2,4
Switzerland (including Liechtenstein)	7 385	12 220	165.5	16 611	25 476	153.4	1,4	2,1
Sweden	6 290	11 385	181.0	16 140	26 103	161.7	1,4	2,3
Turkey	20 757	59 044	284.5	43 228	92 655	214.3	5.0	1,6
United Kingdom	4 282	10 797	252.1	10 518	25 825	245.5	1,4	2,4
Ukraine	1 910	1 919	100.5	4 020	4 767	118.6	0.3	2,5
Other European countries	1 020	3 456	338.8	3 374	8 535	253.0	0.5	2,5
Egypt	564	668	118.4	1 621	1 996	123.1	0.1	3.0
South Africa	126	385	305.6	225	731	324.9	0.0	1,9
Other African countries	1 201	1 595	132.8	3 013	4 385	145.5	0.2	2,7
Canada	1 372	4 262	310.6	3 735	9 660	258.6	0.5	2,3
United States of America	13 223	28 336	214.3	27 968	64 269	229.8	3,4	2,3
Other Northern American countries	337	1 588	471.2	848	3 325	392.1	0.2	2,1
Brazil	443	2 067	466.6	951	5 413	269.2	0.3	2,6
Other Southern and Central American countries	1 177	3 891	330.6	2 625	7 320	278.9	0.4	1,9
Bahrain	8 925	7 515	84.2	22 877	20 540	89.8	1,1	2,7
India	772	1 611	208.7	2 373	3 634	153.1	0.2	2,3
Iran	145	315	217.2	629	1 028	163.4	0.1	3,3
Israel	6 469	7 452	115.2	16 029	18 352	114.5	1,0	2,5
Japan	281	612	217.8	782	1 727	220.8	0.1	2,8
Republic of Korea	139	2 724	1)	352	4 104	1)	0.2	1,5
Qatar	3 228	3 551	110.0	10 473	10 154	97.0	0.5	2,9
China	1 597	4 499	281.7	5 378	9 926	184.6	0.5	2,2
Kuwait	10 966	12 151	110.8	43 358	45 980	106.0	2,5	3,8
Malaysia	151	9 847	1)	298	11 794	1)	0.6	1,2
Oman	6 605	12 336	186.8	16 510	29 013	175.7	1,6	2,4
Saudi Arabia	35 209	33 230	94.4	90 609	79 941	88.2	4,3	2,4
United Arab Emirates	46 233	30 430	65.8	138 860	92 282	66.5	4,9	3.0
Other Asian countries	3 714	12 347	332.4	10 500	28 274	269.3	1,5	2,3
Australia	571	3 638	637.1	1 184	8 044	679.4	0.4	2,2
New Zealand	64	382	596.9	131	874	667.2	0.0	2,3
Other countries of Oceania	68	308	452.9	135	562	416.3	0.0	1,8

*) final data 1) Index higher than 999



Structure of tourists nights according to the classification of activity \imath_{J} , January- November 2021 and 2022

 Table 3 : Tourist arrivals and nights according to the classification of activities 1)

	ARRIVALS				I - XI 2022		
	I - XI 2021 *	I - XI 2022	Indices <u>I - XI 2022</u> I - XI 2021	I - XI 2021 *	I - XI 2022	Indices <u>I - XI 2022</u> I - XI 2021	Structure of nights %
TOTAL	886 757	1 361 324	153.5	2 089 036	2 990 960	143.2	100.0
Hotels and similar accommodation	846 897	1 305 114	154.1	1 940 008	2 801 366	144.4	93.7
Holiday and other short-stay accommodation	23 562	35 316	149.9	59 883	89 650	149.7	3.0
Camps and camping grounds	10 103	13 082	129.5	16 761	23 498	140.2	0.8
Other accommodation	6 195	7 812	126.1	72 384	76 446	105.6	2,6
Domestic tourists	427 573	510 576	119.0	983 832	1 123 710	114.2	37.6
Hotels and similar accommodation	403 623	485 130	120.2	875 650	1 014 871	115.9	33.9
Holiday and other short-stay accommodation	15 931	17 358	109.0	34 903	35 884	102.8	1,2
Camps and camping grounds	2 091	1 397	66.8	2 680	2 603	97.1	0.1
Other accommodation	5 928	6 691	112.9	70 599	70 352	99.7	2,4
Foreign tourist	459 184	850 748	185.3	1 105 204	1 867 250	169.0	62.4
Hotels and similar accommodation	443 274	819 984	185.0	1 064 358	1 786 495	167.8	59.7
Holiday and other short-stay accommodation	7 631	17 958	235.3	24 980	53 766	215.2	1,8
Camps and camping grounds	8 012	11 685	145.8	14 081	20 895	148.4	0.7
Other accommodation	267	1 121	419.9	1 785	6 094	341.4	0.2

,

The Classification of Economic Activities of BiH 2010
 final data

NOTES ON METHODOLOGY

The purpose of the statistical survey

The purpose of the statistical survey is to monitor the tourist activity realised in commercial accommodation establishments and to provide internationally comparable BiH's statistics of tourism in accordance with current EU ons for the tourism statistics.

Observation units

Observation units are all business entities /legal units which are, by the main activity, registered in accommodation activity (division 55 - KD BiH 2010), persons as well as households that rent accommodation establishments to tourists. For the purpose of the survey, Classification of Activities in Bosnia and Herzegovina - KD BiH 2010 was used, and it is fully compliant with the European Classification of Economic Activities - NACE Rev. 2.

Coverage

Reporting units are all business entities (enterprises, entrepreneurs, institutions, associations etc.) and parts thereof engaged in providing accommodation servi in tourism registered according to the CA BiH 2010 under section : 55.1 (hotels and similar accommodation), 55.2 (holiday and other short - stay accommodation), 55.3 (camps and camping grounds), 55.9 (other accommodation), health institutions for their facilities in which persons stay for medical rehabilitation (costs are on persons themselves), business entities and parts thereof engaged in tourist stay in rural households, houses, camps, apartments and rooms directly rented by private persons/households. Survey covers the entire territory of Bosnia and Herzegovina.

Source and methods of data collection

Data on turnover of tourists (number of tourist arrivals and tourist nights) are collected from regular monthly report (TU-11 form). Reports are usually made on the basis of reception records in guest books, entities and their parts engaged in organising and arranging of tourists.

Definitions

Tourism means the activity of visitors taking a trip to a main destination outside their usual environment for less than a year, for leisure, business or other personal purpose other than to be employed by a resident entity in the place visited.

Tourist is every person who, outside his place of permanent residence, spends one night in a hotel or some other accommodation facility for reasons of rest, recreation, health, study, sport, religion, family, business, public tasks or meeting.

Residence is a place where a person came with the intention of permanent stay. Tourist is registered in every place or establishment where he stays and, therefore, in case he/she changes the place or establishment, he/she must register again, which results in data ambiguity. Consequently, the statistics register the number of tourist arrivals and not the number of tourists.

Domestic tourist is a person with permanent residence in the BiH who spends at least one night in a hotel or same other accommodation establishment outside their place or residence.

Foreign tourist is every person with permanent residence outside in BiH who temporarily resides in BiH and who spends at least one night in a hotel or same other accommodation establishment.

Symbols

no occurrence0,0 value not zero but less than 0,05 unit of measure use

Published by the Agency for Statistics of the Bosnia and Herzegovina, 71000 Sarajevo, Zelenih beretki 26					
Phone: +387 (33) 911 911 Telefax: +387 (33) 220 622					
E-mail: bhas@bhas.gov.ba Web site: www.bhas.gov.ba					
Responsible persons:					
Velimir Jukić, Assistant Director of Bussines Statistics					
Vesna Ćužić, Acting Director					
Prepared by: <mark>Alen Bajramović and Jasmina Omić</mark>					
Please consider the environment before printing this document.					